INTER-BOW GULTWATORS







BADALINI S.R.L Strada Delmona, 1- 46017 RIVAROLO MANTOVANO (MANTOVA) ITALY

Tel.: (+39) 0376-99149 Fax: (+39) 0376-99641 E-MAIL: badalini@badalini.it WEB: www.badalini.it

THE PROFESSIONAL













ROMEO MICHIEL MARCHARINA MARCHARIA M







- ⇒ GREAT RELIABILITY.
- ⇒ MANUFACTURED WITH CERTIFIED MATERIALS.
- ⇒ TESTED BY YEARS OF EXPERIENCE.
- ⇒ EACH ROLLING STAR IS MOUNTED ON DOUBLE BEARINGS WITH DUST COVER.
- ⇒ EVERY ROLLING UNIT WITH FIVE STARS IS OSCILLANT IN THE DIRECTION OF THE TRACTOR.
- ⇒ THE ROLLING UNIT WITH FIVE STARS FOLLOWS THE CONTOUR OF THE SOIL WORKING ON A PARALLELEPIPED.
- ⇒ EVERY PARALLELEPIPED CAN BE REGULATED BY AN INDEPENDENT PRESSURE SPRING.
- ⇒ THE SHAPE OF THE ROLLING
 STARS MAKES POSSIBLE NOT
 TO DAMAGE THE GERMINATED
 PLANTS, EVEN IF SOME OF
 THEM ARE STILL COME OUT OF
 THE SOIL.



STANDARD EQUIPMENT:

CE Regulations equipments

5 stars for each unit

Stars on double bearings and dust cover

Parallelogram with adjustable pressure spring

Oscillant frames with central joint and lubricator

Parallelogram with 4 lubricators and hard metal bushings

WORK ON ROWS FOR SOYA BEANS AND SUGAR BEETS					
ROWS MODEL		FRAME meters	WEIGHT kg		
N.	mm				
6	450-500	RHF/6	3,00 fixed	410	
6	450-500	RHR/6	FOLDING	450	

WORK ON ROWS FOR MAIZE AND SUNFLOWERS					
4	600-750	RHF/4-25	2,50 fixed	297	
6	700-750	RHR/6	FOLDING	470	
6	700-750	RHI/6	HYDRAULIC	500	
8	700-750	RHI/8	HYDRAULIC	880	

TOTAL WORK					
FOR ALL CULTIVATIONS					
-	300-800	RHF/8 (total 3 meters)	3,00 fixed	530	
-	300-800	RHR/8 (total 3 meters)	FOLDING	550	
8	300-800	RHI/8 (total 3 meters)	HYDRAULIC	580	
12	300-800	RHI/12 (total 4,60 meters)	HYDRAULIC	1090	

RHF/ = fixed frame

RHR/ = mechanical folding frame

RHI/ = hydraulic folding frame



Turnover hinge with spring to facilitate the mechanical manual closing



Rolling cultivator working on maize











BADALINI S.R.L. STRADA DELMONA 1 46017 RIVAROLO MANTOVANO (MN) ITALY TEL. (+39) 0376-99149 FAX (+39) 0376-99641 E-MAIL: badalini@badalini.it WEB: www.badalini.it

INTER-ROW CULTIVATOR WITH VIBRANT **TINES**





WHEEL FOR DEPTH **REGULATION WITH** BEARINGS AND SCRAPER









ON THE LEFT: MACHINE FOR WORK ON MAIZE OR SUNFLOWERS WITH **HYDRAULIC FOLDING FRAME TO 2,45 METERS**

INTER-ROW CULTIVATORS BADALINI ARE VERY HIGH AND THEY ALLOW TO WORK IN MAIZE FOR TWO TIMES OR THEY PERMIT TO ENTER IN HIGH CULTIVATIONS SUCH AS ROSES AND ARTICHOKES. THE PARTICULAR PRESSURE SPRING KEEPS THE MACHINE ON SOIL AND ALLOWS THE PENETRATION WITHOUT PROBLEMS ALSO IN HARD SITUATIONS.

MOREOVER, THANKS TO THE EXCEPTIONAL STABILITY OF THE MACHINE, THE SPEED CAN BE INCREASED WITH REDUCTION OF THE WORKING COSTS.













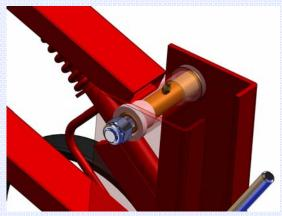
INTER-ROW CULTIVATOR WITH HYDRAULIC **FOLDING FRAME**

HIGH-EFFICIENCY MACHINES FOR A MODERN AGRICULTURE



INTER-ROW **CULTIVATOR**

ALL THE MODELS ARE PROVIDED WITH INDEPENDENT PARALLELOGRAM. **EVERY SINGLE ARTICULATED JOINT IS BUSHED WITH DOUBLE BUSHING IN** NYLON AND HARD METAL BUSHING. MOREOVER A LUBRICATOR WITH **CHAMBER AND RESERVE IS MOUNTED** ON EVERY JOINT.



PARALLELOGRAM WITH BUSHING AND LUBRICATOR ON EVERY ARTICULATED JOINT

SH

EASY REGULATION

IMPORTANT PECULIARITY OF THE MACHINE IS THE DEPTH REGULATION BY A HANDLE. THE REAL MEASURE IS SHOWN BY A PARTICULAR INDICATOR WHICH PERMITS THE MICROMETRIC SIGHT OF THE WORKING DEPTH.













On the left: INTER-ROW **CULTIVATOR FOR** MAIZE IN 6 ROWS WITH WIDTH OF 75 cm AND HYDRAULIC FOLDING FRAME. MODEL SHI/7L-M WITH PROTECTIONS SHIELDS AND 5 BLADES FOR EACH WEEDING UNIT.

STANDARD EQUIPMENT

EC safety guards Duck foot sweeps

Plant oscillant protections with ribs

Wheels with double bearings and dust cover Wheels with handle on each weeding unit

Parallelogram with adjustable pressure springs Parallelogram with 4 lubricators and hard metal bushings

FOR SOYA BEAN, SUGAR BEET, ETC.

MOD. (ST) FOR ROWS WIDTH FROM mm 450 TO mm 600

	ROWS	MODEL	FRAME meters	WEIGHT
N.	mm			kg
4	450-500	SHF/5ST-M (3+2)	2,40 fixed	350
5	450-500	SHF/6ST-M (4+2)	3,00 fixed	430
5	450-500	SHR/6ST-M (4+2)	FOLDING	440
6	450-500	SHF/7ST-M (5+2)	300/3,30 fixed	480
6	450-500	SHR/7ST-M (5+2)	FOLDING	490
8	450-500	SHF/9ST-M (7+2)	4,00 fixed	540
8	450-500	SHI/9ST-M (7+2)	HYDRAULIC	560
12	450-500	SHI/13ST-M (11+2)	HYDRAULIC	1195

FOR MAIZE, SUNFLOWER, TOBACCO, ETC.

MOD. (L) FOR ROWS WIDTH FROM mm 700 TO mm 800

WITH 5	WITH 5 SPRINGS ON CENTRAL UNITS AND 3 ON SIDE UNITS (WORKING WIDTH 450/550 mm)						
- 1	600-800	SHF/3L-M	2,40 fixed	320			
4	700-800	SHF/5L-M (3+2)	3,00/3,30 fixed	420			
4	700-800	SHR/5L-M (3+2)	FOLDING	440			
4	700-800	SHI/5L-M (3+2)	HYDRAULIC	470			
6	700-750	SHF/7L-M (5+2)	5,00 fixed	600			
6	700-750	SHI/7L-M (5+2)	HYDRAULIC	640			
8	700-750	SHI/9L-M (7+2)	HYDRAULIC	995			
12	700-750	SHI/13I -M (11+2)	HYDRAULC	1500			

FOR TOBACCO, TOMATOES, ETC

MOD. (SL) FOR ROWS WIDTH FROM mm 900 TO mm 1500 400-550 SHF/3SL-M (1+2) 2,40 fixed 300 700-800 SHF/4SL-M (2+2) 4,50 fixed 430

SHR/4SL-M (2+2)

fixed frame

SHR/ = mechanical folding frame SHI/ = hydraulic folding frame

700-800

450

FOLDING

DIANA

CULTIVATOR for TOMATOES and SUGAR BEETS



BADALINI S.R.L.
Head Office and Factory: STRADA DELMONA 1
46017 RIVAROLO MANTOVANO (MN) ITALY
TEL. +39-0376-99149 r.a. FAX +39-0376-99641
E-MAIL: badalini@badalini.it WEB: www.badalini.it





THE GREAT ACCURACY WE USED IN PRODUCING WEEDER PERMITS THE MACHINE TO WORK VERY CLOSE TO THE PLANT IN ORDER TO ELIMINATE THE HAND-HOEING BETWEEN THE LITTLE PLANTS. THE REGULATION OF THE WORKING DEPTH IS MADE WITH GREAT EASINESS. THE SLIDEWAYS ARE MILLED AND THE BOLTS OF FLASKS ARE

SHROUDED INTO THE SUPPORT IN ORDER TO AVOID THAT YOU HAVE TO STOP THE SCREW WITH TWO SPANNERS TO TIGHTEN THE NUTS.



BUSHED PRECISION STEERING UNIT AND WHEELS ON BEARINGS

CULTIVATOR FOR 3 ROWS OF TOMATOES WITH STEERING UNIT AND TRUCK FOR TRANSPORT MOD. SHF/9(3ST+6L)-D + STEERING UNIT + JOLLY



MILLIMETRIC REGULATION OF WORKING DEPTH





CULTIVATOR FOR 3 ROWS OF TOMATOES WITH HYDRAULIC FOLDING FRAME MOD. SHI/6L-D + BACK COMBS

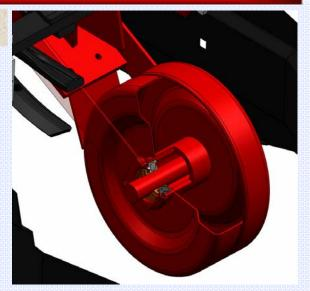


HIGH-EFFICIENCY MACHINES FOR A MODERN AGRICULTURE

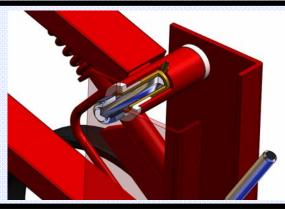
EASY REGULATION



IMPORTANT PECULIARITY
OF THE MACHINE IS THE
DEPTH REGULATION BY A
HANDLE. THE REAL
MEASURE IS SHOWN BY A
PARTICULAR INDICATOR
WHICH PERMITS THE
MICROMETRIC SIGHT OF THE
WORKING DEPTH.



ALL THE MODELS ARE PROVIDED WITH INDEPENDENT PARALLELOGRAM. EVERY SINGLE ARTICULATED JOINT IS BUSHED WITH DOUBLE BUSHING IN NYLON AND HARD METAL BUSHING. MOREOVER A LUBRICATOR WITH CHAMBER AND RESERVE IS MOUNTED ON EVERY JOINT.





CULTIVATOR FOR 5 ROWS OF TOMATOES WITH WIDTH OF 150 cm AND HYDRAULIC ROAD CLOSING TO 2,50 METERS. MODEL **SHI/10L-D** WITH HYDRAULIC STEERING UNIT AND BACK COMBS.



CULTIVATOR mod. SHI/6L-D WORKING ON TOMATOES

STANDARD EQUIPMENT:

EC safety guards

Wheels with double bearings and dust cover Adjustable flasks in micrometric width

Wheels with handle on each weeding unit Parallelogram with adjustable pressure springs

Parallelogram with 4 lubricators and hard metal bushings

DIANA

FOR SOYA BEAN AND SUGAR BEETS

MOD. (ST) FOR ROWS WIDTH FROM mm 450 TO mm 500 WITH 2 DISCS AND 3 BLADES ON EACH UNIT (WORKING WIDTH 250/350 mm

VITH 2 DIS	CS AND 3 BLADES	ON EACH UNIT (WORKING W	IDTH 250/350 mm)	
ROWS		MODEL	FRAME meters	WEIGHT
N.	mm			kg
4	450-500	SHF/5ST-D (3+2)	2,40 fixed	360
5	450-500	SHF/6ST-D (4+2)	3,00 fixed	450
5	450-500	SHR/6ST-D (4+2)	FOLDING	460
6	450-500	SHF/7ST-D (5+2)	3,00/3,30 fixed	500
6	450-500	SHR/7ST-D (5+2)	FOLDING	510
8	450-500	SHF/9ST-D (7+2)	4,00 fixed	560
8	450-500	SHR/9ST-D (7+2)	FOLDING	570
8	450-500	SHI/9ST-D (7+2)	HYDRAULIC	590
12	450-500	SHI/13ST-D (11+2)	HYDRAULIC	1020

FO	R TO	MAT	OES

MOD. (L) FOR ROWS WIDTH FROM mm 1300 TO mm 1600

WITH 1 DISC AND 4 BLADES ON EACH UNIT (WORKING WIDTH 450/650 mm each unit)						
1	1300-1600	SHF/2L-D	2,00	180		
3	1300-1600	SHI/6L-D	HYDRAULIC	520		
3	1300-1600	SHI/4SL-D (2+2)	HYDRAULIC	480		
5	1300-1600	SHI/10L-D	HYDRAULIC	990		

FOR MAIZE, SUNFLOWER, ETC

MOD. (L) FOR ROWS WIDTH FROM mm 700 TO mm 800

WITH 2 DISCS AND 3 BLADES FOR EACH UNIT (WORKING WIDTH 450/550 mm)					
-	700-800	SHF/3L-D	2,40 fixed	280	
4	700-800	SHR/5L-D (3+2)	FOLDING	380	
6	700-750	SHI/7L-D (5+2)	HYDRAULIC	530	

SHF/ = fixed frame

SHR/ = mechanical folding frame SHI/ = hydraulic folding frame











F 10



















TROLL CIMS/

THE IDEAL MACHINE FOR **DRAINAGE IN TOMATOES AND VINEYARD**



















FERTILIZER DISTRIBUTOR

PEGASUS



LINEAR FERTILIZER DISTRIBUTOR COMPLETELY IN STAINLESS STEEL. SUITABLE FOR ALL WORK CONDITIONS AND IN ALL CULTIVATIONS.

- HIGH PRECISION
- FERTILIZER SAVE
- VERSATILITY OF EMPLOYMENT

THE MODELS SPX/1400 AND SPX/2000 CAN DISTRIBUTE ORGANIC FERTILIZERS, POULTRY MANURE AND GUANO.

HIGH LOADING CAPACITY: THE HOPPER IS AVAILABLE WITH CAPACITY FROM 340 TO 2.500 LITRES: THIS ASSURES A PROLONGED WORKING AUTONOMY AND REDUCED LOADING TIMES.

HIGH WORKING SPEED: UNTIL 15 KM/HOUR.



THE DISTANCE BETWEEN THE LOCALIZATION PIPES CAN BE REGULATED ACCORDING TO THE DISTANCE USED FOR THE DIFFERENT CROPS.

IT IS POSSIBLE TO WORK ON ANY SOWING DISTANCE. SIMPLY ADDING ONE OR MORE PIPES.

THE REGULATION OF THE SPILLAGE OF FERTILIZER HAPPENS THROUGH A HYDRAULIC CYLINDER ENDOWED WITH LOCKING SCREW. THE SCREW WITH MICROMETRIC REGULATION ALLOWS A CONSTANT SPILLAGE OF MATERIAL. MOREOVER THE CYLINDER ALLOWS TO STOP

THE SPILLAGE ΟF FERTILIZER AT THE END OF ROW, AVOIDING DISTRIBUTION ΙN HEADLANDS AND WHERE IT IS NOT NECESSARY.



FERTILIZER DISTRIBUTOR

4 4

STANDARD EQUIPMENT:

CE Regulations equipments, cardan shaft

Cloth of coverage and foot-board for the load of the fertilizer

Distributor and bolts in stainless steel

Possibility to use every type of fertilizer

Possibility to use with every rows width

Directional and position lights and window for inspection

Adjustable slide bars and adjustable linkage in width

Hydraulic and micrometric regulation

Great productivity capacity at high speeds (6 quintals pro hectar at 25 km/h)

SPX/1400 and SPX/2000: possibility to use "poultry manure" fertilizer (10 quintals pro hectar)

HYDRAULIC JACK FOR CLOSING OF FERTILIZER

MACHINE WITH FEET

FOR MAIZE, SUNFLOWER, SOYA BEANS, SUGAR BEETS AND TOMATOES

·						
ROWS		MODEL	FRAME	WEIGHT	LITRES	
N.	mm		meters	kg		
4 MAIZE	2500	SPX/300x4	2,50 fixed	250	340	
6 VEGETABLES	700-800	SPX/300x6	2,50 fixed	255	340	
4 MAIZE	700-750	SPX/900x4	2,50 fixed	280	930	
3 TOMATOES	1300-1500	SPX/900x6	2,50 fixed	285	930	

MACHINE WITH SUPPORTING WHEELS

FOR MAIZE.	SUNFLOWER.	SOYA BEANS.	SUGAR BEETS	AND TOMATOES

FOR MAIZE, SUNFLOWER, SOYA BEANS, SUGAR BEETS AND TOMATOES						
3 TOMATOES	1300-1500	SPX/900x6	2,50 fixed	445	930	
3 TOMATOES	1300-1500	SPX/900x9	2,50 fixed	455	930	
3 TOMATOES	1300-1500	SPX/900x12	2,50 fixed	460	930	
3 TOMATOES	1300-1500	SPX/1400x6	3,20 fixed	470	1240	
6-8 MAIZE	700	SPX/1400x8	3,20 fixed	475	1240	
3 TOMATOES	1300-1500	SPX/1400x12	3,20 fixed	490	1240	
3 TOMATOES	1300-1500	SPX/2000x6	3,20 fixed	600	2500	
6-8 MAIZE	700	SPX/2000x8	3,20 fixed	610	2500	
3 TOMATOES	1300-1500	SPX/2000x12	3,20 fixed	620	2500	



PEGASUS





OPTIONAL ON REQUEST

- **COUPLE OF HYDRAULIC MARKERS**
- **JOLLY TRAILER FOR ROAD TRANSPORT**
- SET TO LAY UNDERGROUND FERTILIZER
- **BACK COMBS**









JOLLY TRAILER



BACK COMBS



SET TO LAY UNDERGROUND FERTILIZER

































TO SPREAD WITH REGULARITY

TO SPREAD WITH SIMPLICITY



TO SPREAD WITH FACILITY

IS OUR SPECIALITY







BADALINI S.R.L.

Registered Office: Strada Delmona 1 - 46017 RIVAROLO MANTOVANO (Mn) - ITALY
Authorized Capital: Euro 30.000,00 i.v.
TEL. (+39) 0376/99149 FAX (+39) 0376/99641
Vat Number IT 02118990205
badalini@badalini.it www.badalini.it